2



Advanced Top Heavy Testing and Plan Design

William C. Grossman, ERPA, GFS, QPA, APA, MBA Director of Education and Communications McKay Hochman Co., Inc.



Disclaimer

The general information in this presentation is not intended to be nor should it be treated as tax, legal or accounting advice. Additional issues could exist that would affect tax treatment of a specific transaction, and, therefore, taxpayers should seek advice from an independent tax advisor based on their particular circumstances before acting on any information presented. This information is not intended to be nor can it be used by any taxpayer for the purpose of avoiding tax penalties.

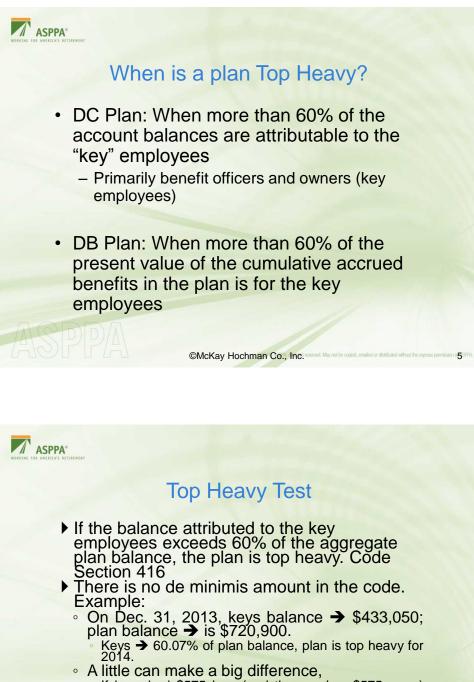




Top Heavy Plans - Code Section 416

- Code Section 401(a)(10) requires all qualified plans to satisfy Section 416
 - Top-heavy rules are found in Code Section 416 and the 1.416 regulations
- Top heavy test must be run every year
 - If a plan is top heavy it must meet additional qualification requirements
 - Plan can be top heavy one year and not top heavy the next
- Top heavy plans are constantly on the IRS most common plan failures list

©McKay Hochman Co., Inc. reserved May not be correct entered



If keys had \$575 less (and the non-key \$575 more) and the plan balance had been the same, the plan would have not been top heavy with a ratio of 59.997%.

©McKay Hochman Co., Inc. estend May not be copied, emailed

6 PPA



Managing Employer Expectations for Plans That May Be Top Heavy

- When selling new prospects a retirement plan that may become subject to the top-heavy rules, it is critical to explain the top-heavy requirements.
- A sales force should set the proper expectations for the employer by informing them of the:
 - Costly consequences of becoming top heavy
 - Attribution and Aggregation Rules Apply
 - Alternate plan design options to avoid top heavy contributions such as safe harbor 401(k) and the SIMPLE plan.






Managing Employer Expectations for Plans That May Be Top Heavy

- Potential for being top heavy → plans with:
 - < 25 participants: most likely to be top heavy</p>
 - 25 to 50 participants: less likely
 - 50 to 100 participants: even less likely
 - >100 participants: least likely, but it still happens
 - The above generalizations are dependent on:
 Demographics i.e. number of key employees
 - Demographics i.e. number of key employees
 Amount contributed by key employees
 - Amount contributed by key employees

©McKay Hochman Co., Inc.







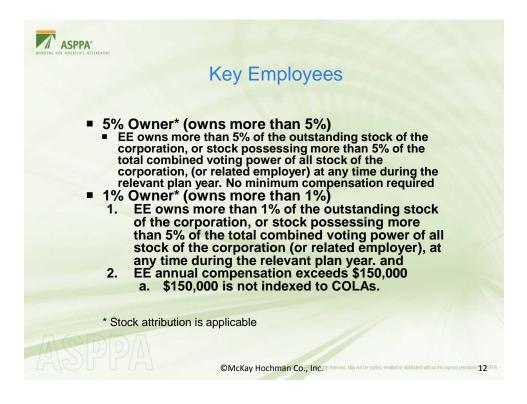
Key Employees Stock Attribution – Tax Code 318(a)

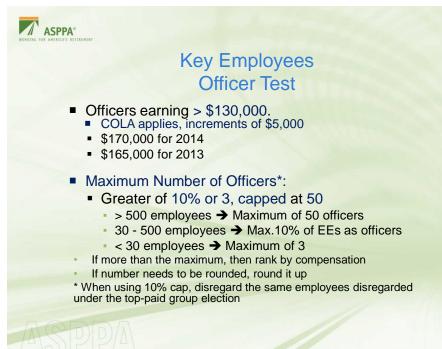
- An employee is deemed to own the stock that is owned by certain family members:
 - Spouse; Parents; Children (including legally adopted) and Grandchildren

Notes:

- There is no attribution among siblings
- Grandpa owns grandson's shares. Grandson does not own Grandpa's shares
- For determining Key EE and HCEs, Code Sec.
 318(a) has no age limit on children for attribution.
 - Code Sec. 1563 attribution for children under age 21 is for controlled groups. Over age 21 only if more than 50%.







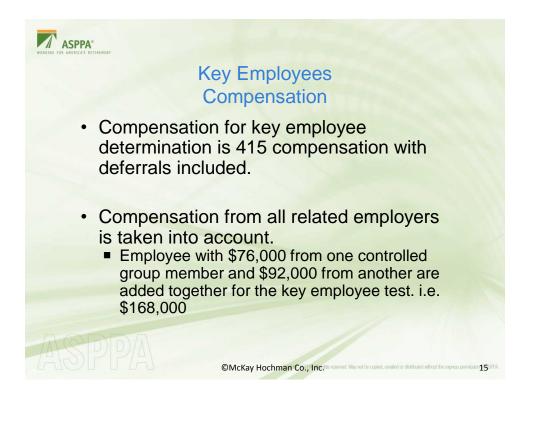
OMcKay Hochman Co.; Inc. Its reserved. May not be copied, emailed or distributed without the express permission 13 SPA.

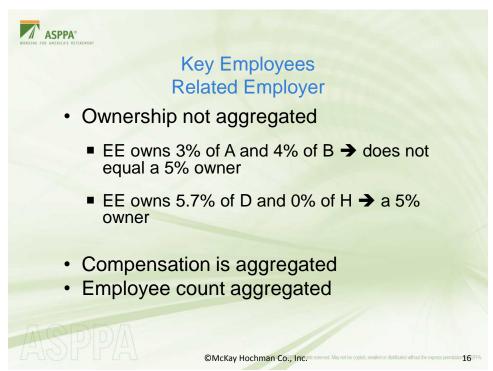


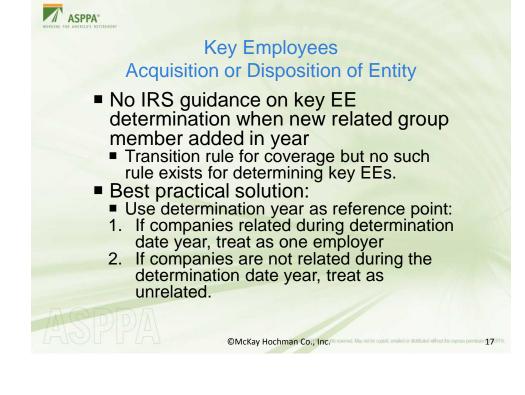
Key Employees Officer Test

For 10% limit, disregard the following employees:

- Less than 6 months of service
- Part timers
- Seasonal Employees
- Under age 21
- Nonresident aliens
- Union Employees
- Then rank remaining employees in compensation order and use the top 20%.
- If more than 10%, start with those with the highest compensation and stop at 10%.









Key Employees Acquisition of Entity

- Best practical solution when adding a new related group member during plan year:
 - Treat all firms as one employer, including the newly added firm for applying the key EE tests
 - 1. Ownership and Officer tests:
 - Ownership or officer in any member of the related group considered for key EE
 - Including prior year when not related
 - Ownership not aggregated, ownership in any member taken into account for key EE status for all related members

©McKay Hochman Co., Inc. In reserved. May not be copied, amaled or distributed without the express permission 18 3PA



Key Employees Acquisition of Entity

- 2. Compensation for key status
- Compensation from any of the related group should be counted, including for a determination year prior to being in the related group.
- Compensation aggregated among related members, even compensation before a related group member

©McKay Hochman Co., Inc.



Key Employees Disposition of Entity

- As a best practice, as there is no guidance:
 - For the year of disposition, the companies should be treated as related -- as was done for an acquisition.
 - Once beyond the year of disposition, these are separate unrelated entities



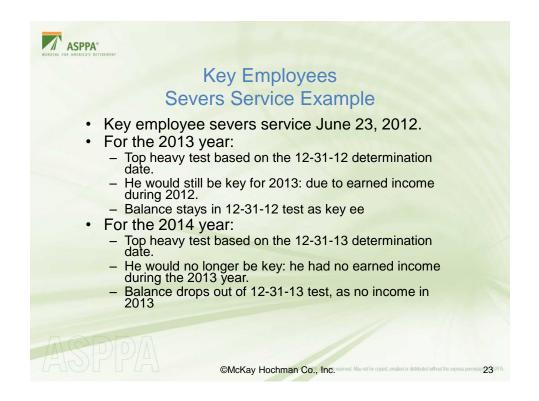


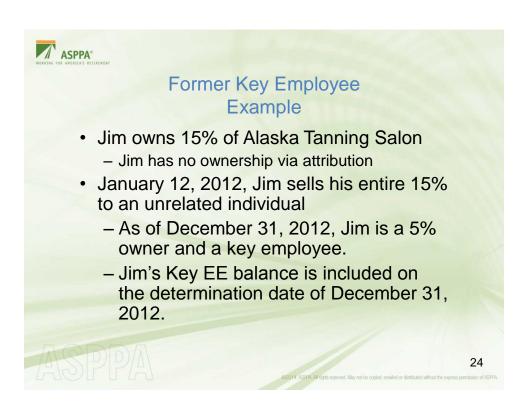
Key Employees Severance of Employment

Q. How long does a key employee remain a key employee after severing from service?

- 1 year, or 5 years, or ?

A. Until the key has not been a key for an entire plan year that includes a determination date, (example on next slide)







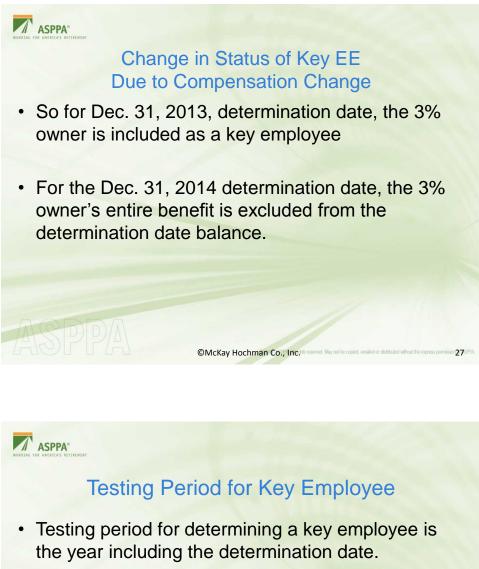
Former Key Employee Example

- Jim works in 2012 and 2013.
- Jim is a former-key employee for the entire 2013 plan year and thus:
 - 1. Jim's benefits earned as a Key EE are excluded from Dec. 31, 2013 determination date balance.
 - 2. Distributions Jim took over the last 5 years are excluded from the determination date balance.
 - 3. Plan year 2013 contributions made for or by Jim, a former-key employee, are excluded from the determination date balance on Dec. 31, 2013.

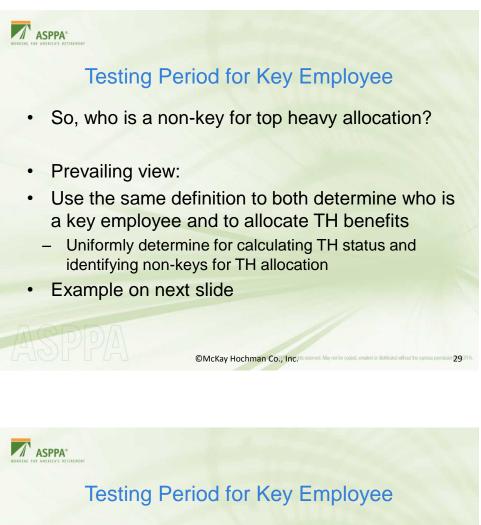


Change in Status of Key EE Due to Compensation Change

- 3% owner → \$190,000 comp. → Dec. 31, 2013.
- 3% owner → \$120,000 comp. → Dec. 31, 2014
- For 2013, satisfies 1% owner rule
- For 2014, does not satisfy 1% owner rule
- A key employee in 2013 and a non-key in 2014.
- According to code sec. 416(g)(4)(B), a non-key employee's benefit is completely disregarded if formerly was a key EE

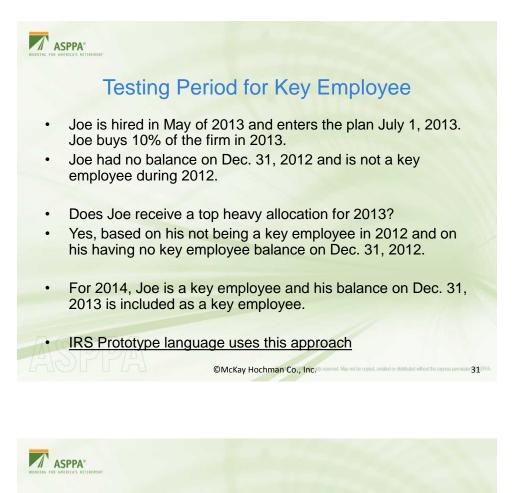


- Balances belonging to key employees for the top heavy determination is based on who is a key employee on the determination date or any day in the year ending on the determination date
- 2. For purposes of providing the top heavy allocation, the question is whether to use the same definition as in one, or look to who is a non-key employee in the year in which the allocation is to be made



- Mary is a non-key participant for 6 years
- In 2013, Mary becomes an officer with enough compensation to be a key-employee.
- As of Dec. 31, 2012, Mary had \$95,000 in plan
- Mary's balance is included as a non-key on the Dec. 31, 2012 determination date for the 2013 TH determination.
- Is Mary entitled to top heavy allocation for 2013?
- Yes, because she was not a key employee in the determination date year.
- For 2014, Mary would be a key and not entitled to the TH allocation.

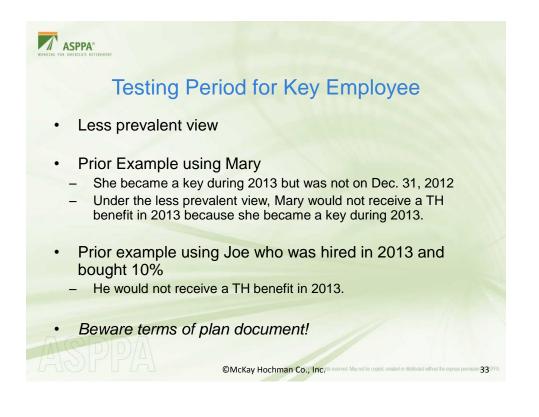
```
©McKay Hochman Co.; Inc. Is reserved. May not be copied, emailed or distributed without the express permission 30 319
```



Testing Period for Key Employee

- Less prevalent view
- Use different period for TH allocation/benefit purposes
 - Key employee for determination date for purposes of determining if plan TH
 - Determine who is a key employee as of the end of the year the allocation is to be made to see whether a TH benefit is to be provided.

©McKay Hochman Co., Inc. Is reserved May not be copied, emailed or distributed without the express permission 32 SPA

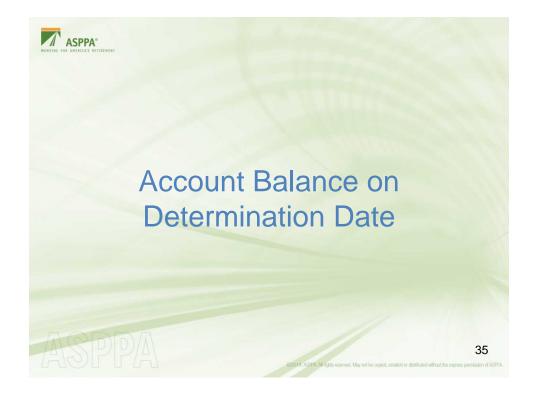




Differences Between Key and HCE

- All categories of key require ownership or officer status
- There is no key based only on compensation, there is for HCEs
- There is no 1% owner HCE, nor is there an officer HCE
- Testing period
 - Key based on one year, i.e. the determination date year
 - HCE 5% owner based on current or prior year
 - HCE compensation based on look back year

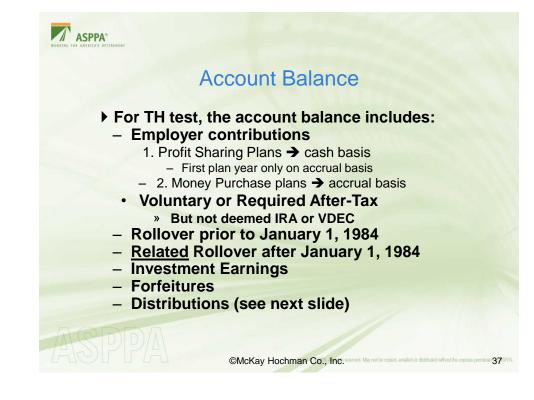
©McKay Hochman Co., Inc. to reserved. May not be copied, emailed or distributed without the express permission 34529





Determination Date

- · Last day of preceding plan year
 - December 31, 2013 is the determination date for the 2014 TH test
 - Exception: Last day of first plan year
 - New plan effective Jan. 1, 2014 → determination date → December 31, 2014
 - Note: DB plans use the valuation date (may not be last day of year)





Distributions

- · Within one year of "determination date"
 - Severance
 - Death
 - Disability
- Example
 - December 31, 2014 determination date must include all distributions made during 2014.



In-Service Distributions – Five Year Look back Rule

- In-service distributions from the last FIVE years are added back
 - These include: Hardships, Excess Deferrals, Excess Contributions, Excess Aggregate Contributions
- When performing the 2014 top-heavy test
 - Add to the Dec. 31, 2013 determination date balance:
 - in-service, hardship and corrective distributions for:
 - 2013, 2012, 2011, 2010 and 2009
 - Plan design issue: Beware takeover plans and plans acquired through acquisition

©McKay Hochman Co., Inc. eserved May not be coded, emailed or distributed without the express permission 39 PPA



Example

- A participant terminated employment and received a full distribution in March 2014. The person was rehired in September 2014. Should the termination distribution the participant received be added back in for the December 31, 2014, top heavy determination?
- Regulations state that all distributions made in the five-year look back period — other than those for severance, death, or disability — are to be added to the determination date account balance.
- Since this was a distribution due to severance from employment, the amount would ordinarily *not be added back*. (The fact that the employee was rehired did not change the severance distribution reason.)
- But, because the determination date is within one year of the date of distribution, the amount *should* be added back in.
- Note: Employers must be careful to comply with the restrictive distribution rules for 401(k) plans. A severance from employment that is not bona fide will result in possible plan disqualification and penalties.



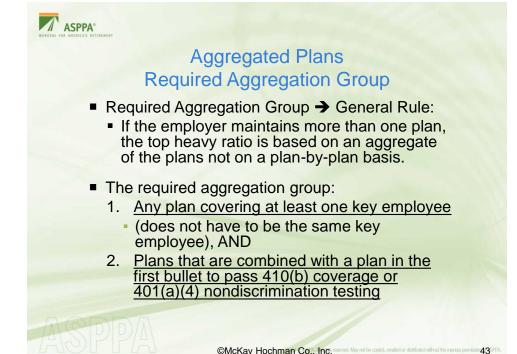
Former Employees Who Leave a Balance in the Plan - Example

- Key employee, Jon, terminated service July 31, 2012 and left his balance of \$500,000 in the plan.
 - 2013 TH test using Dec. 31, 2012 determination date, includes \$500,000, as Jon worked in 2012
- Jon still owns 15% of the company, but for 2013, he is not an employee as he did not work during 2013.
 - 2014 TH test using the Dec. 31, 2013 determination date, excludes the \$500,000



©McKay Hochman Co., Inc. eserved May not be opend, emailed or distributed without the express permission 41CPPA.

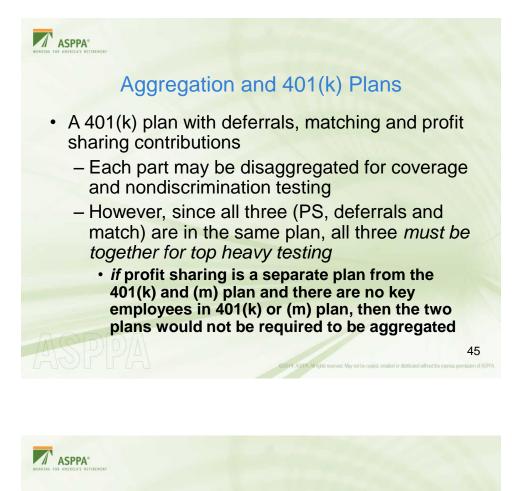






Aggregated Plans Permissive Aggregation

- A plan of the same Employer without a key employee – that is voluntarily permissively aggregated; provided the plans can still pass coverage and nondiscrimination aggregately
- Once aggregated all are either TH or not



Aggregation and SEP

- A SEP plan must be aggregated with a qualified plan for top heavy determination
 - Employer may count SEP balances on basis of employer contributions, if records available
 - IRC §416(i)(6)(A) treats SEP IRAs as defined contribution plans for top-heavy purposes



ASPPA"

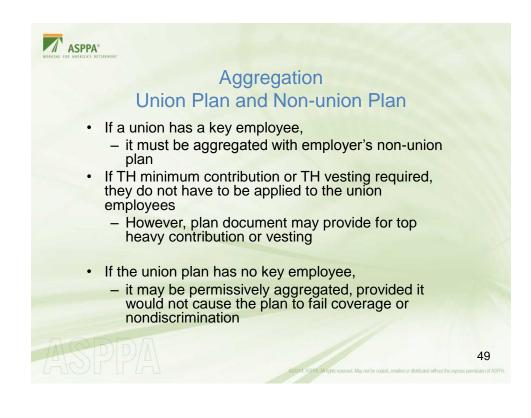
- Control group members or affiliated service group members are treated as a single employer for top heavy purposes
 - For required aggregation group purposes, all the plans are taken into account

IRS CPE Controlled Group Manual 2013

- All employees of the members of the controlled group are considered together in identifying key employees. For example if an employee is a 9% owner in one company and a 1% owner in the other member of the controlled group, that employee is considered a key employee since they have met the 5% ownership test in the first company.
- The employers must aggregate all years of service and compensation earned by organization within a controlled group for purposes of:
 - Top-heavy minimum vesting
 - Top-heavy minimum contributions and benefits
 - Determining if a plan is top-heavy

http://www.irs.gov/pub/irs-tege/2013cpe_related_employers.pdf

48

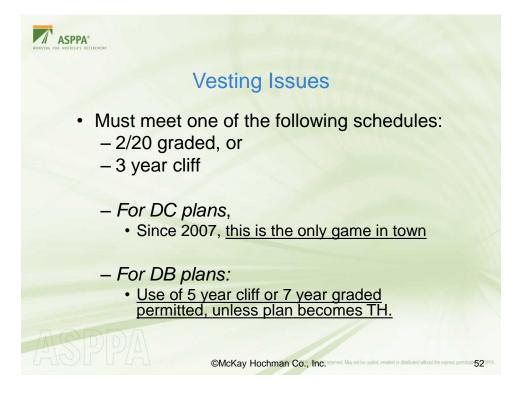


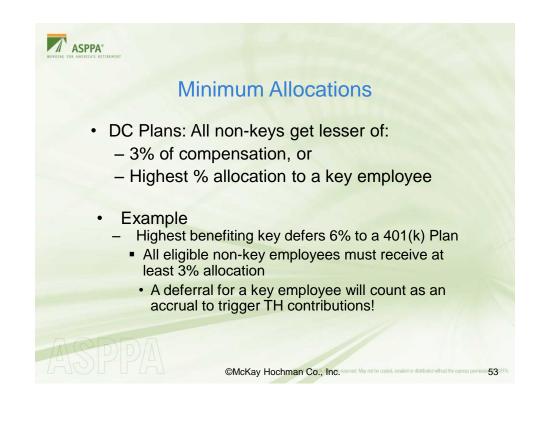


Aggregation Union and Non-union in the Same Plan

- Union must be part of required aggregation group, even if only non-union has a key employee
 - If plan is top heavy, the TH contribution and vesting need not be provided to union employees.



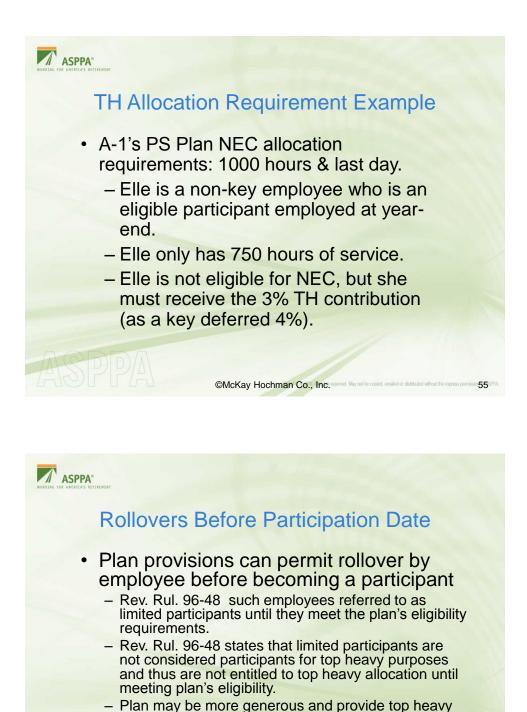






Who Gets the Allocation

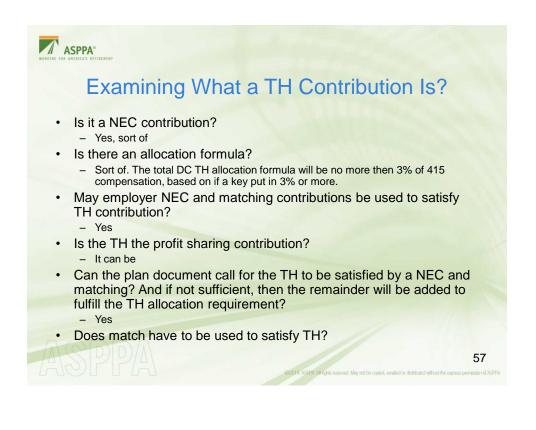
- All non-key employees in a DC plan employed on last day of the plan year
- Does not matter if they have 1000 hours of service
- Do not have to give to participants who are terminated employees no matter how many hours worked during year



anyway.

Check your plan document

©McKay Hochman Co., Inc.





Beware Dual Eligibility

- If someone is eligible for ANY part of the plan, then they are eligible for TH
- Example
 - Plan has immediate eligibility to defer
 - One year wait for match and NEC
 - Participant hired July 15, 2014 is eligible to defer, thus:
 - entitled to 2014 TH, provided employed on last day of plan year
 - even though not eligible for match or NEC!!
- IRS 401(k) Questionnaire reflected 1 year eligibility to defer in > 50% of the plans



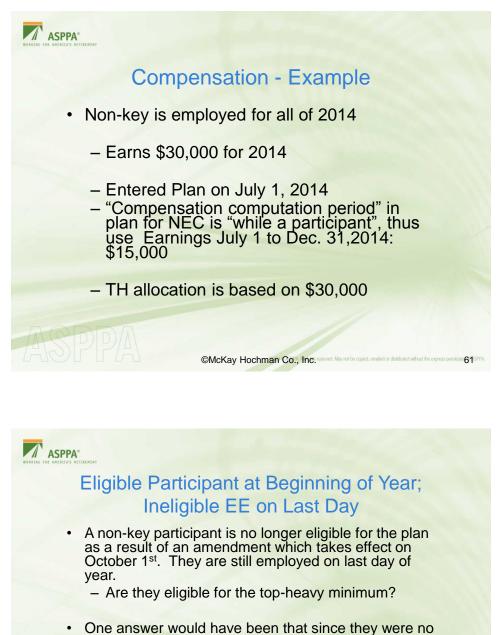
Key Employee Top Heavy Allocation

- Plans may be designed to provide the top heavy allocation to only non-key employees
 - This still satisfies the top heavy allocation rules
- Plans may be designed to provide the top heavy allocation to all eligible employees
 - This would include the keys



Compensation for Allocation

- Use ALL compensation for year to calculate the top heavy allocation
 - Do not net out deferrals
 - Do not reduce by any exclusions to compensation in the document
 - Use full year compensation even pre-participant entered
 - 401(a)(17) compensation cap applies, \$260,000 for 2014



 One answer would have been that since they were no longer eligible for the plan on the last day of the plan year, they don't meet the definition of eligible participant and they would not receive a top-heavy minimum.

2013 ASPPA Annual 2013 "Ask the Experts" Workshop question



Eligible Participant at Beginning of Year; Ineligible EE on Last Day The answer provided at the conference was that since

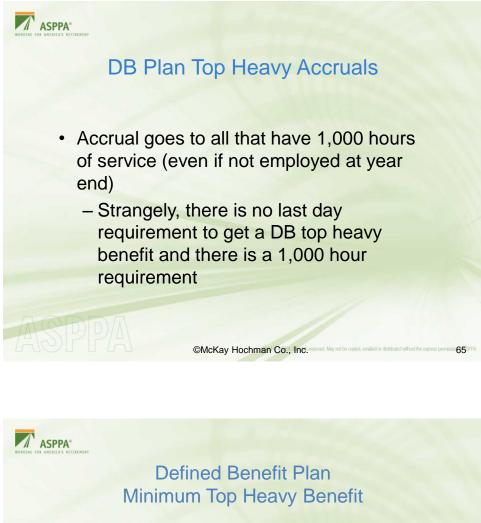
- The answer provided at the conference was that since they were a participant during the year and are still employed at the end of the year, they may not receive the normal allocation, but must receive the top-heavy minimum.
- The TH would be based on 415 full year compensation, even though they were only eligible for 9 months.
 - This is because the definition of compensation under Code Section 416(i) is 415 Compensation, which is based on all 12 months of the limitation year.



More Than One Plan of Same Employer

- Two DC Plans
 - Can go in either plan as long as total is 3%
 - Example
 - Money Purchase and 401(k) Plans, the plans can be written so that if they are top heavy, the TH contribution will be made to the money purchase plan. Twice the bang for the buck.

©McKay Hochman Coll, Inc. reserved. May not be copied, emailed or distributed without the express permission 64.34



- In a nutshell: 2% of Compensation accrual per year to a maximum of 20%
- Accurately: TH minimum is an accrued benefit which at any point in time equals at least the product of A times B where:
- A. A is the employee's average annual code sec. 415(c)(3) compensation for the period of consecutive years (not exceeding 5) when the employee had the highest aggregate code sec. 415(c)(3) compensation from the employer
- B. B is the lesser of 2% per year of service or 1-year period of service, as applicable, with the employer, or 20% subject to the rules of code sec. 416 and the regulations thereunder.

©McKay Hochman Co., Inc. essent May not be coded, emailed or distributed without the entropy permission 66 PHA.



Satisfying TH When ER has DB and DC and Both Are Top Heavy

- TH can be satisfied by making applicable TH to the DC and the DB, OR by providing :
 - The minimum TH benefit to the DB, or
 - DB top heavy minimum with a floor offset where the minimum DB is offset by the DC benefit, or
 - TH just to the DC, but, then TH contribution must be 5% not 3%, or
 - Some TH to DC and DB, provided the combined benefits are at least equal to the DB top heavy minimum, (a demonstration using a comparability analysis, RR 81-202, must show that the plans provide a benefit at least equal to the DB minimum)
 Treasury Regulation 1.416-1, M-12 and M-15

©McKay Hochman Co., Inc. essent May not be coded, emailed or distributed without the express permission 67

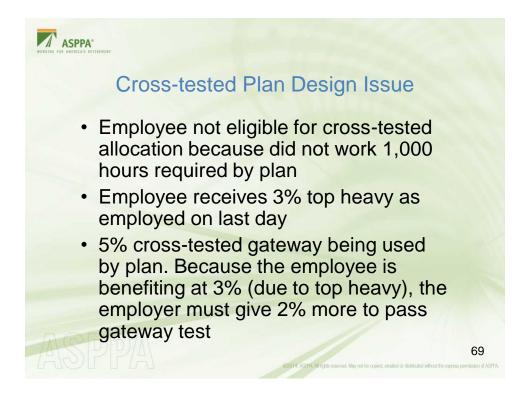


What If an Employee Is in Only One Plan?

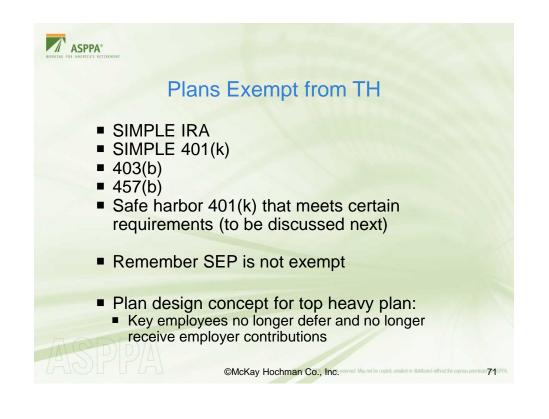
- The plan should have language to provide TH to only those employees who are eligible for it.
 - If EE only eligible for DC TH, then that is all that should be provided
 - If EE only eligible for DB TH, then that is all that should be provided.

- Treasury Regulation 1.416-1, M-8 and M-12

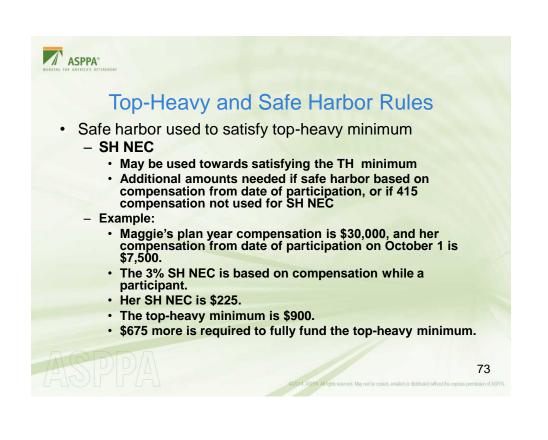
©McKay Hochman Co., Inc.













Top-Heavy and Safe Harbor Rules

- Safe harbor used to satisfy top-heavy minimum
 - Matching contribution
 - May satisfy minimum, but not all participants receive a match (don't defer) or get enough match
 - Example.
 - Jennifer's top heavy minimum is \$900.
 - Jennifer defers \$600 and receives a \$600 SH match.
 - An additional \$300 is required to fund the topheavy minimum.

75

76



Exemption from Being Top Heavy Citation: EGTRRA & RR 2004-13

- If only contributions made to the plan are safe harbor permitted contributions and deferrals, then plan is exempt from being top heavy for that year
- Example
 - Safe harbor 401(k) plan permits only the safe harbor matching contribution and deferrals. In such a case, the plan is exempt from the top heavy rules.
- Also permitted as a plan design:
 - SH Contributions, deferrals and a discretionary match within limits of 4% of compensation and deferring up to 6%
 - Because all the contributions are safe harbored from testing



Top Heavy Exemption, EGTRRA & RR 2004-13 - Continued

- Safe Harbor 401(k) Plan not exempt from TH:
 - If a profit sharing contribution is made
 - If forfeitures are allocated as NEC
 - If the SH match eligibility is longer than eligibility to defer
- TH exemption is an annual determination



Top Heavy Exemption Recap

- Plan consists solely of deferrals and safe harbored contributions
 - No profit sharing contributions
 - No forfeiture allocations
 - Plan provision vs. allocation
 - Determined on a year-by-year basis



Top Heavy Exemption Examples

- Nonelective:
 - Safe Harbor 3% NEC and Deferrals only permitted
 - Joan's enters plan mid-year and earned \$12,000 as a participant.
 - Joan receives SH 3% NEC of \$360 for 6 months while a participant.
 - Although Joan made \$24,000 for the entire year, no additional top heavy contribution amount is required to satisfy the top-heavy minimum because the plan met the exemption from being a top heavy plan.

78



Top Heavy Exemption Examples

Matching:

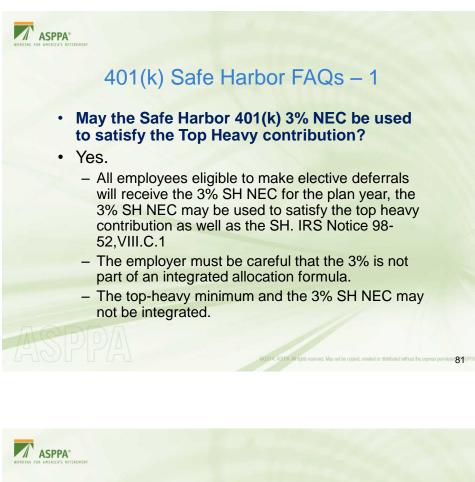
- Safe Harbor Matching and Deferrals only permitted
- Mary defers all year at a 1% rate.
- Mary receives SH dollar/dollar 1% match of \$400 for 12 months of deferrals.
- Although Mary made \$40,000 for the year, no additional top heavy contribution amount is required to satisfy the top-heavy minimum because the plan met the exemption from being a top heavy plan.



Top-Heavy Exemption and Otherwise Excludable Employees

- Top Heavy Exemption is <u>not available</u> in a plan designed with early eligibility for deferrals and statutory eligibility for the safe harbor
 - To qualify for top-heavy exemption, plan must satisfy safe harbor rules as a whole
 - Can't "divide" plan into a plan for statutory participants and a plan for otherwise excludable employees
 - Failure to provide safe harbor contributions to otherwise excludable employees renders the whole plan subject to the top-heavy rules
 - Top-heavy minimum contribution required for all non-key employees, including otherwise excludable employees

80



401(k) Safe Harbor FAQs - 2

- When is a safe harbor 401(k) matching contribution plan not exempt from being top heavy?
 - When the employer makes a discretionary nonelective contribution
 - When forfeitures are allocated to participants' accounts in the same manner as nonelective contributions.
 - When employees are eligible to make elective deferrals upon hire but are not eligible for the match until after one year of service is completed.
- Revenue Ruling 2004-13



401(k) Safe Harbor FAQs - 3

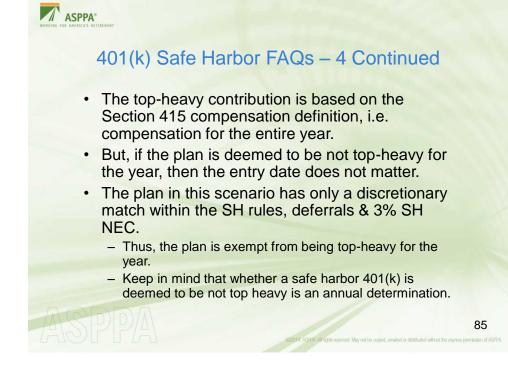
- A SH plan provides for only elective deferrals and a SH basic match and has no forfeitures. The SH match is provided only to the NHCEs. Does this plan satisfy the top heavy exemption for the year?
- Yes.
- Even though the SH match is given to only NHCEs, and not necessarily to all non-key employees, the plan meets the requirements of RR 2004-13 and is, thus, exempt from the top heavy rules for the year.



401(k) Safe Harbor FAQs – 4

- A SH 401(k) plan is top heavy.
- 3% SH NEC is made.
- A discretionary match of dollar-for-dollar on the first 3% of compensation.
- The plan has a one-year eligibility requirement for all sources and semiannual entry dates.
- Must an employee who becomes a participant on July 1 receive a 3% top-heavy minimum contribution for the entire year? Or only for the period from July 1 to December 31?

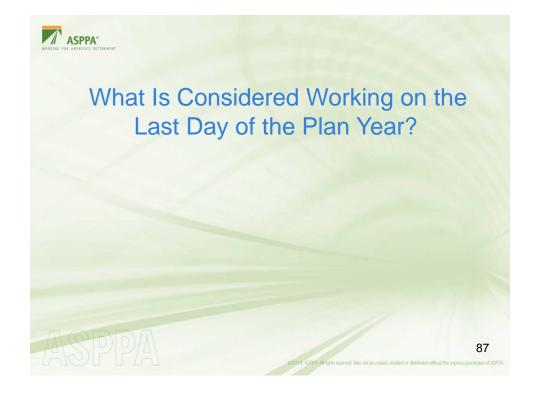
84





401(k) Safe Harbor FAQs - 5

- A safe harbor 401(k) plan provides for only elective deferrals and a safe harbor basic matching contribution and has no forfeitures. The safe harbor matching contribution is provided only to the nonhighly compensated employees. Does this plan satisfy the top heavy exemption for the year?
- Yes.
- Even though the safe harbor matching contribution is given to only NHCEs, and not necessarily to all non-key employees, the plan meets the requirements of Rev. Ruling 2004-13 and is, thus, exempt from the top heavy rules for the year.





What Is Considered Working on the Last Day of the Plan Year?

- Working on the last day of the plan year
- For plans that have a last-day requirement, what happens when the last day of the plan year falls on a weekend or on a holiday? Is the last business day of the year treated as the last day of the plan year? According to the IRS, the answer is "Generally, yes." This issue was addressed, along with similar situations, at the 2005 ASPPA National Conference Q&A 32.
- Employment is a "Relationship" The IRS guidance started with this rule of thumb:
 - Being "employed" on the last day of the year is not necessarily the same as "working" on the last day of the year.
 - The IRS indicated that employment is a "relationship" with the employer.
 - For example, if you are on vacation, you are still employed by the firm, even if you may not be actually working there during the vacation time period.



What Is Considered Working on the Last Day of the Plan Year?

• Plan Year Ends on a Weekend or Holiday If last day of a plan year = Saturday, Sunday, or holiday, and a participant is considered an "employee" on the last *business* day of the plan year, then the participant is considered "employed" on last day of plan year.


- Example: a retirement plan has a last day of the plan year rule and Dec. 31 falls on a Saturday. If the company usually conducts business from Monday to Friday only, and an employee's last day of work was Friday, Dec. 30, the employee is deemed to have satisfied the last-day requirement.
- The same holds true for any other type of allocation with a last-day requirement, i.e. the TH contribution.
- However, if someone were actually terminated from employment on December 30, then the employment relationship ceased *before* the last day of the year, and the ex-employee would not be entitled to an allocation.





What Is Considered Working on the Last Day of the Plan Year?

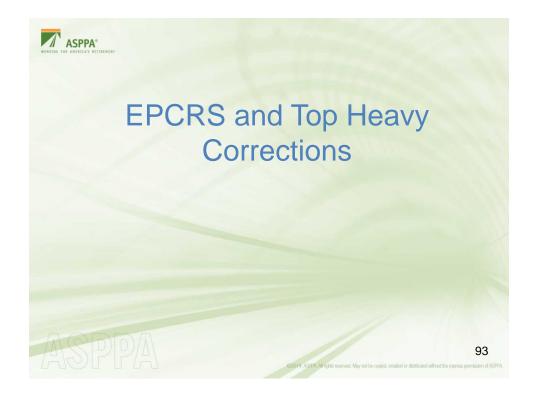
- **Caveat:** The termination of a large group of employees at year-end might trigger a possible partial termination, or cause a plan to fail coverage testing, thus requiring the sponsor to increase vesting or provide allocations to the affected group.
- This rule also applies to off-calendar-year plans. For example, assume the last day of the plan year for an off-calendar-year plan is September 30. If September 30 falls on a Saturday, and an employee works on Friday, September 29, the employee is deemed to be employed on the last day of the plan year.



Day of the Plan Year?

- Firm is on Vacation when Plan Year Ends A company sponsors a retirement plan with a December 31 year-end. It also regularly closes for a company-wide winter holiday the last week of December and the first week of January. The vacation period ran from December 24 to January 8. Were employees who worked on December 23 considered employed on the December 31, the last day of the plan year?
- The IRS says "Yes." Because this was a company-wide vacation, anyone who did not terminate or resign before December 31 was considered employed on the last day.

Seasonal employees were not addressed in the IRS discussion of this matter. Industry standards may have a bearing on the answer to this question.





Correction for Failure to Make Top Heavy per EPCRS Rev. Proc. 2013-12

- TH mentioned in three places in EPCRS
 - 1. 4.04, <u>Established practices and procedures</u>. (page 16). To be eligible for SCP, plan administrator must have established practices and procedures, both formal and informal.
 - E.G.: plan that may be TH may include in its plan operating manual a specific annual step to determine whether the plan is TH, and if so, to ensure that the minimum contribution requirements of the top-heavy rules are satisfied. A plan document alone does not constitute evidence of established procedures.



Correction for Failure to Make Top Heavy per EPCRS Rev. Proc. 2013-12

- 2. Section 9, SCP of Significant Operational Failures, 9.05 Example 1. page 51
- ER established QP in 2003. In 2007, during self-audit of 2006, plan administrator discovered that despite practices and procedures:
 - Several eligible employees were excluded from participation,
 - Several employees exceeded the 402(g) limit,
 - ER failed to make the TH minimum contribution
 - ER had intended in 2006 to implement correction for plan year 2005 failed ADP test

ASPPA"

Correction for Failure to Make Top Heavy per EPCRS Rev. Proc. 2013-12

- 2. Example 1 continued
- During 2008 plan year, the plan sponsor:
 - Made QNECs on behalf of excluded employees, (plus earnings)
 - Distributed the excess deferrals to affected employees (plus earnings)
 - Made the TH minimum contribution to all employees entitled to it for the 2006 plan year (plus earnings)
 - ER made a QNEC to correct the failed 2005 plan year ADP test (plus earnings), using the SCP correction method under Appendix A, Section 3.

IRS states that the above satisfies the requirements of SCP.



Correction for Failure to Make Top Heavy per EPCRS Rev. Proc. 2013-12

3. Appendix A Section .02 Operational Failures

"Failure to properly provide the minimum top-heavy benefit under § 416 to non-key employees. In a defined contribution plan, the permitted correction method is to properly contribute and allocate the required top-heavy minimums to the plan in the manner provided for in the plan on behalf of the non-key employees (and any other employees required to receive top-heavy allocations under the plan). In a defined benefit plan, the minimum required benefit must be accrued in the manner provided in the plan."

Page 77



Correction for Failure to Make Top Heavy per EPCRS Rev. Proc. 2013-12

Example of a VCP solution approved by the IRS

- Employer going out of business and taking money from his own 401(k) account to pay for top heavy for non-key employees.
- This has been known to be approved by the IRS.

98

99

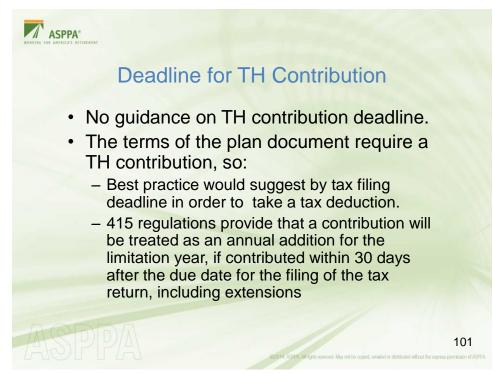


Correction for Failure to Make Top Heavy per EPCRS Rev. Proc. 2013-12

There is NO correction method known as: "rescind or return the key-employee's deferrals", so that the TH allocation will not be required !!!









RMD and Top Heavy

- Are RMD's paid to 5% owners who are still working an in-service distribution for the five-year look-back?
- Yes.
- If the employee worked at least an hour during the look back year, the five-year look back rule for adding back in-service distributions applies.
- For someone who is working, an RMD would be a distribution made while in-service and thus subject to the five-year look-back.





Top Heavy and Beneficiaries

- For determining TH status, the terms, key, non-key, former-employee or former key include the beneficiaries of the individual.
- For the year of death, the status of the participant is also held by the beneficiary. So if the participant was a key employee in his or her year of death, the beneficiary would hold the same status for that year. Similarly, for a deceased key employee, once a full plan year after the year of death has passed, then the key employee's balance would be excluded from the determination date balance.
- Treas. Reg. 1.416-1, T-12
- There is no TH guidance on QDROs, but the alternate payee as the beneficiary of the QDRO is presumed to be handled similarly to the beneficiary of a deceased participant.





- <u>415 compensation for the entire plan year must be used</u> for the top heavy contribution
 - No compensation exclusions
 - Although overtime, bonuses, commissions and similar payments may be excluded when calculating other employer contributions; the top-heavy minimum contribution is based on total compensation for the entire plan year without any of the foregoing exclusions.
 - If using a NEC or matching toward satisfying the TH minimum, if it does not meet the 415 definition, then additional TH minimum will be needed.

 Full year compensation, not compensation while a participant



<u>Determination date balance includes only employees</u> who performed an hour of service in the year ending on the determination date

- The participants included in the test must have been employed during the look-back year. If a plan participant does not have any earned income during the look back year, his or her balance is excluded from the test.
 - Example 1 A participant terminates employment on April 23, 2013 and on September 16, 2013 withdrew his entire balance in the plan. For the 2014 top-heavy test, the determination date balance of December 31, 2013 is used. Since the participant withdrew everything, the balance would be zero, but any amounts distributed during the one-year look-back period, (i.e. the amount distributed on September 16, 2013), are added back into the December 31, 2013 determination date balance.





Top Ten Top Heavy Plan Mistakes Number 3

- Disaggregation rule for otherwise excludable employees not applicable to the determination of who is entitled to a top heavy minimum
- Otherwise excludable non-key employees are entitled to a top heavy contribution.
- Treasury Reg. 1.410(b)-7(c)(3)



 If the participant is a key employee at any time during the lookback year, the person was a key employee for the entire year.

Example 3

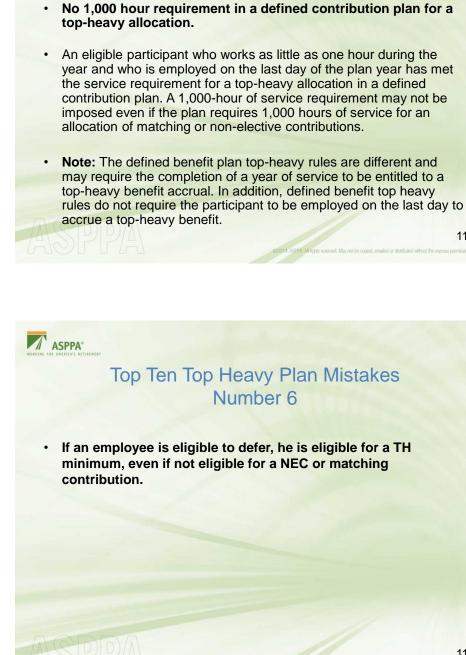
Donald owned 51% of his company for many years. Donald sells his interest in the company January 10, 2012, but stays on as an employee working one day a week as of August 2, 2013. Donald continues to work only one day a week. When does Donald stop being a key employee for testing purposes?



Top Ten Top Heavy Plan Mistakes Number 4 (continued)

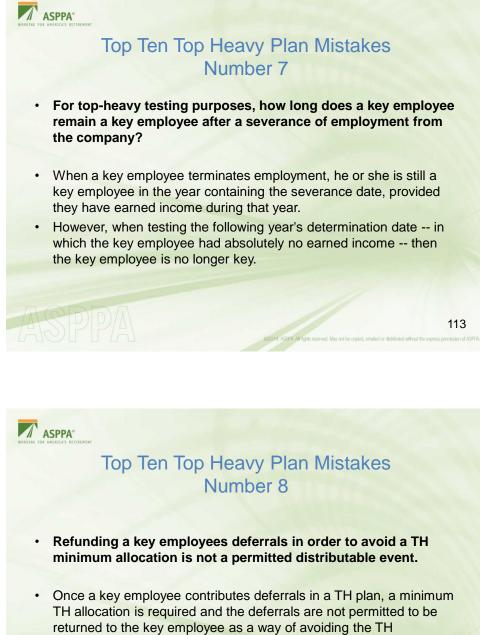
- As of the Dec. 31, 2013 determination date (for the 2014 top-heavy test), Donald is still classified as a key employee because he had key employee status during part of the 2013 year. As of the Dec. 31, 2014 determination date (for the 2015 top heavy test), Donald is no longer considered a key employee since he had no ownership during any period after 2013.
- Donald continues to work in 2014 and his earned income in 2014 is classified as non-key employee income.
- For the Dec. 31, 2014 determination date, Donald's entire balance drops out of the Dec. 31, 2014 determination date calculation.

110



ASPPA"

112



requirements.



• If a non-key will be in both a DB and a DC, indicate in the plan documents how the top heavy minimum will be provided.

